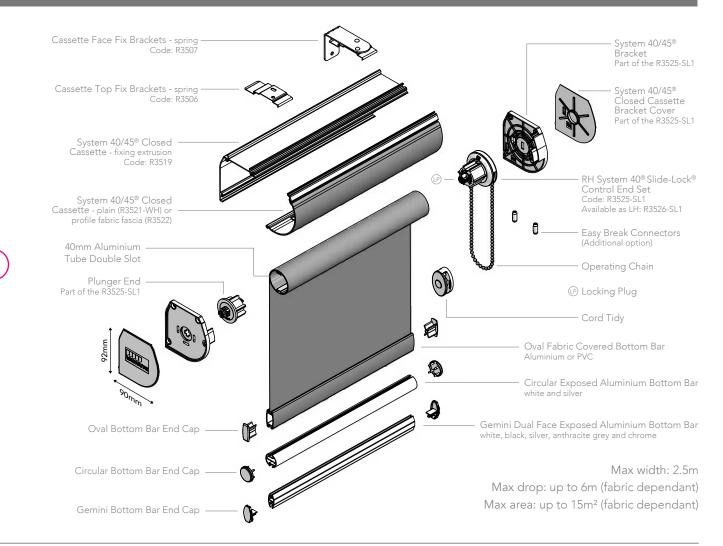
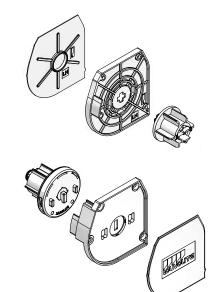
SYSTEM 40® ROLLER SYSTEM WITH THE 40/45 CLOSED CASSETTE



 \bigcirc



- Designed and manufactured in the UK, all Louvolite systems are 10 year life cycle tested to ensure long lasting performance.
- System 40[®] Slide-Lock[®] combines heavier holding weights with anti-fray features that ensure enhanced blind performance.
- For blinds up to 2.5m wide, with a 9lb maximum holding weight.
- Improved chain location for quick and easy on-site adjustment.
- Manufactured using high quality engineering grade polymer.
- Universal brackets and a spring idle end plunger enable easy and quick installation.

- Locking plug inside clutch ensures continued performance of larger blinds.
- Easi-Lift™ option available for easier operation of larger blinds.
- 40/45 cassette can be motorised using Louvolite One Touch[™] hard wired AC motor, LH only (Code: R1796-40).
- Colours available: RH Control Set, Profile Fascia, Spring Fixing Extrusion: white, black and grey; LH Control Set: white and black; Plain Fascia: white

HARDWARE SPECIFICATION

System 40[®] Roller System

Our roller blinds are manufactured using the Louvolite System 40[®] roller blind mechanism with specifically designed grooved 40mm aluminium tubing. The specified fabrics are formed and held into the tube with locking tape. The side control units are made from glass filled Nylon 6, with an acetal sprocket and sprocket guard, and includes a locking spring.

The operating chain, No. 10 size in metal or plastic, ensures reliable performance, and improved chain location enables quick and easy onsite adjustment. The mild steel brackets are zinc plated and powder coated, suitable for top, face or side fixing.

A sprung plunger end mechanism is positioned at the opposite end to the control unit, providing a more secure fit of the blind and smooth operation. The side control unit is fitted with a centre plug that ensures the mechanism operates smoothly even under extreme loads.

Colour: White RAL 9010, Black RAL 9011, Grey RAL 7035

Performance

To ensure a positive performance, all Louvolite Roller System units are designed and manufactured in the UK using prime quality plastic materials and a dedicated steel locking spring. The sidewinders will lock into the bracket with the unique bracket securing pin for safety after installation.

10 year life cycle testing is done to ensure long lasting performance.

Operation

Using manual or motorised operation, all blinds must

be compliant with the child safety elements of BS EN13120. Where children may be present, the chain must be fitted with easybreak connectors or a cord tidy.

Bottom Bar

Oval, made of aluminium or pvc, can be single or double wrapped in fabric or left exposed, while circular and the dual face Gemini, made of aluminium, only have the fabric formed and locked into the top part to leave the bar exposed. All fabric is formed and held into place with locking tape. The dual face Gemini bar, smooth on one side and angular on the other, improves the ease of manufacture and use of thicker laminate fabrics.

Maintenance

All of the System 40[®] roller blind system components are manufactured using aluminium, treated steel and plastic. They do not present any corrosion problems in normal environments. The system has been designed for a smooth operation, together with a rigidity to prolong the window blind's working life. Manufacturing size restrictions are included in this specification brochure.

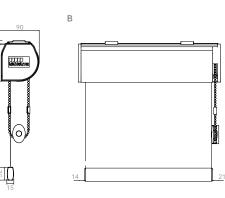
System 40[®] Cassette Roller Blind System

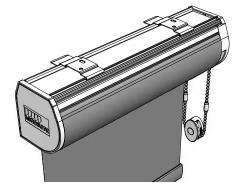
Roller blinds with cassettes are manufactured as per the standard Louvolite System 40[®] and include the specially designed powder coated cassette system with dedicated top or face fix brackets. On specification the user has the choice between a single coloured extrusion in dedicated colours or a fascia which incorporates the same fabric or contrasting fabric used on the roller blind.

SYSTEM 40[®] 40/45 CLOSED CASSETTE BRACKET DIMENSIONS

A. 40® standard metal bracket top fix & cover

B. 40® standard metal bracket top fix front view





LOUVOLITE SIDE CONTROL SYSTEMS MAXIMUM BLIND SIZE

SYSTEM	FABRIC GROUP	BLIND WIDTH (m) FOR BLIND DROP (m)						MAX HOLDING WEIGHT
		0.5	1.0	1.5	2.0	2.5	3.0	
System 40®	up to 200g/m sq 200 > 320g/m sq 320 > 485g/m sq	5.0	3.75 3.75 3	5.0 3.75	5.0 3.75 3.55	5.0 3.75 2.7		9lb blind at 6mm deflection
System 40®+				3.75 5.0				18lb blind at 6mm deflection
System 45®	up to 200g/m sq 200 > 320g/m sq 320 > 485g/m sq	6.0 4.75 6.0	6.0 4.75 6.0	6.0 4.75 6.0	6.0 4.75 5.0	6.0 4.75 4.0	4.5 2.80 1.85	12lb blind at 9mm deflection

Your Louvolite System 40[®] Distributor:



www.louvolitecommercial.com

CI/SfB 1976 reference by SfB Agency

5250102-40-CC 07.19